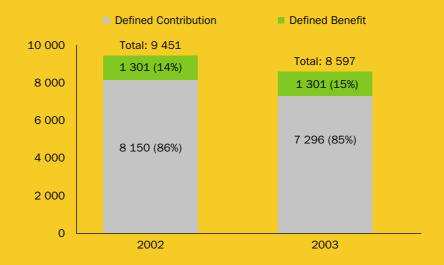
ORSO SCHEMES

1. NUMBER OF ORSO SCHEMES - BY BENEFIT TYPE (two year comparison)

Continued PART C ORSO SCHEMES



2. NUMBER OF ORSO SCHEMES - BY BENEFIT TYPE as at 31.3.2003

	Benefit Type						
Defined		ned	Defined				
	Contrib	Contribution Benefit		efit	Total		
	No. of	No. of		No. of		No. of	
Scheme Type	Schemes	%	Schemes	%	Schemes	%	
Registered Scheme							
MPF exempted	4 941	68	308	24	5 249	61	
Non-MPF exempted	1 312	18	42	3	1 354	16	
Sub-total	6 253	86	350	27	6 603	77	
Exempted Scheme							
MPF exempted	274	4	197	15	471	5	
Non-MPF exempted	769	10	754	58	1 523	_ 18	
Sub-total	1 043	14	951	73	1 994	23	
Total	7 296	100	1 301	100	8 597	100	

MPF EXEMPTED ORSO SCHEMES

3. NUMBER OF MPF EXEMPTED ORSO SCHEMES as at 31.3.2003

Statistics Continued

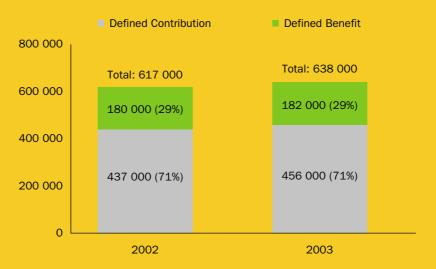
		ORSO	ORSO	
		Registered	Exempted	
		Schemes	Schemes	Total
(a)	Number of MPF Exempted ORSO Schemes approved			
	as at 31 March 2002	5 473	503	5 976
(b)	Number of new applications approved during the period			
	from 1 April 2002 to 31 March 2003 (Note)	14	0	14
(c)	Number of withdrawals of MPF Exemption Certificates			
	during the period from 1 April 2002 to 31 March 2003	238	32	270
(d)	Number of MPF Exempted ORSO Schemes			
	as at 31 March 2003 [i.e. (d) = (a) + (b) - (c)]	5 249	471	5 720

Note:

This refers to the application for MPF exemption in respect of newly established ORSO registered schemes whereby all or a substantial portion of the members and assets of the schemes were transferred from one or more MPF exempted ORSO schemes as a result of scheme restructuring or bona fide business transactions.

ORSO REGISTERED SCHEMES

4. NUMBER OF MEMBERS COVERED BY ORSO REGISTERED SCHEMES - BY BENEFIT TYPE (two year comparison)



5. NUMBER OF MEMBERS COVERED BY ORSO REGISTERED SCHEMES - BY BENEFIT TYPE as at 31.3.2003

	Benefit Type					
	Defined Contribution		Defined Benefit		Total	
Scheme Type	('000)	%	('000)	%	('000)	%
MPF exempted	391	69	176	31	567	100
Non-MPF exempted	65	91	6	9	71	100
Total	456	71	182	29	638	100

CONTRIBUTION AMOUNT

6. CONTRIBUTION AMOUNT TO ORSO REGISTERED SCHEMES - BY EMPLOYERS AND EMPLOYEES

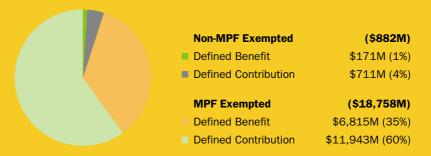
Statistics Continued

	MPF	Non-MPF	
	Exempted	Exempted	Total
	(HK\$ million)	(HK\$ million)	(HK\$ million)
Employer's Contributions			
Ordinary	13,082	544	13,626
	(70%)	(62%)	(69%)
Initial/Special	1,263	127	1,390
	(7%)	(14%)	(7%)
Sub-total	14,345	671	15,016
. <u></u>	(77%)	(76%)	(76%)
Employee's Contributions	4 413	211	4,624
	(23%)	(24%)	(24%)
Total Contributions	18,758	882	19,640
	(100%)	(100%)	(100%)

Source

The latest annual returns in respect of 6 538 ORSO registered schemes

7. CONTRIBUTION AMOUNT TO ORSO REGISTERED SCHEMES - BY BENEFIT TYPE

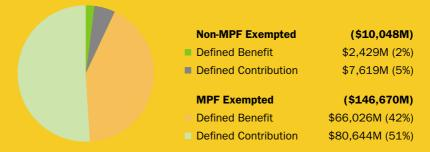


Contribution Amount: HK\$19,640 million

Source:

The latest annual returns in respect of 6 538 ORSO registered schemes

8. ASSET SIZE OF ORSO REGISTERED SCHEMES - BY BENEFIT TYPE



Asset Size: HK\$156,718 million

Source:

The latest annual returns in respect of 6 538 ORSO registered schemes