Head 21 — CHIEF EXECUTIVE'S OFFICE

Controlling officer: the Permanent Secretary, Chief Executive's Office will account for expenditure under this Head.

Estimate 2016–17 \$110.5m

Establishment ceiling 2016–17 (notional annual mid-point salary value) representing an estimated 99 non-directorate posts as at 31 March 2016 reducing by one post to 98 posts as at 31 March 2017....

\$42.9m

In addition, there will be an estimated five directorate posts as at 31 March 2016 and as at 31 March 2017.

Controlling Officer's Report

Programmes

Programme (1) Chief Executive's Office Programme (2) Executive Council These programmes contribute to Policy Area 27: Intra-Governmental Services (Director of the Chief Executive's Office).

Detail

Programme (1): Chief Executive's Office

	2014–15	2015–16	2015–16	2016–17
	(Actual)	(Original)	(Revised)	(Estimate)
Financial provision (\$m)	80.0	80.2	83.4 (+4.0%)	87.5 (+4.9%)

(or +9.1% on 2015–16 Original)

Aim

2 The aim is to provide support to the Chief Executive in policy formulation and delivery of pledges made in the Policy Address; to plan and implement arrangements for the Chief Executive's public and social engagements; to co-ordinate the Government's media and public relations strategy; and to ensure the efficient management of the Chief Executive's Office building, the Government House and the Chief Executive's country residence at Fanling.

Brief Description

3 The Chief Executive's Office is responsible for ensuring that the Chief Executive receives the best advice and support for the formulation and co-ordination of policies as well as the administration of the Government of the Hong Kong Special Administrative Region (HKSAR); that the Chief Executive and his wife undertake effectively a wide range of public and social engagements; and that the Chief Executive receives visitors and extends hospitality in a manner that reflects creditably on the HKSAR.

Programme (2): Executive Council

	2014–15 (Actual)	2015–16 (Original)	2015–16 (Revised)	2016–17 (Estimate)
Financial provision (\$m)	21.1	21.3	23.3 (+9.4%)	23.0 (-1.3%)

(or +8.0% on 2015–16 Original)

Aim

The aim is to ensure the smooth operation of the Executive Council.

Brief Description

- 5 The Executive Council Secretariat's main responsibility under this programme is to provide administrative support to the Executive Council.
- **6** The monthly payment of the honoraria for non-official Members of the Executive Council is met under this programme.

Head 21—CHIEF EXECUTIVE'S OFFICE

ANALYSIS OF FINANCIAL PROVISION

Prog	gramme	2014–15 (Actual) (\$m)	2015–16 (Original) (\$m)	2015–16 (Revised) (\$m)	2016–17 (Estimate) (\$m)
(1)	Chief Executive's Office	80.0	80.2	83.4	87.5
(2)	Executive Council		21.3		23.0
		101.1	101.5	106.7 (+5.1%)	110.5 (+3.6%)

(or +8.9% on 2015–16 Original)

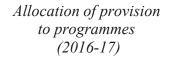
Analysis of Financial and Staffing Provision

Programme (1)

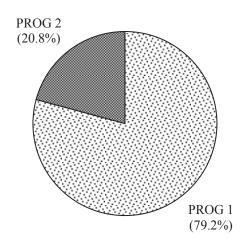
Provision for 2016-17 is \$4.1 million (4.9%) higher than the revised estimate for 2015-16. This is mainly due to increased requirement for operating expenses.

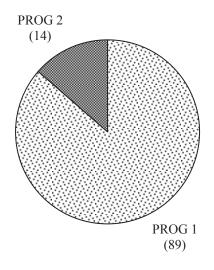
Programme (2)

Provision for 2016–17 is \$0.3 million (1.3%) lower than the revised estimate for 2015–16. This is mainly due to decreased requirement for operating expenses.

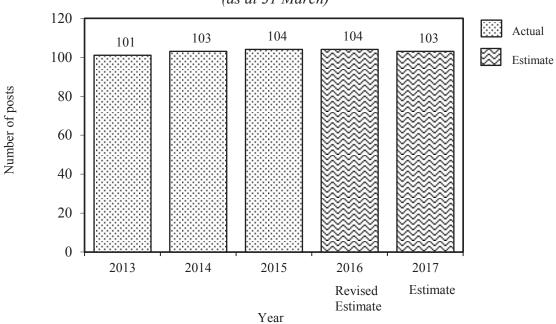


Staff by programme (as at 31 March 2017)





Changes in the size of the establishment (as at 31 March)



Head 21 — CHIEF EXECUTIVE'S OFFICE

Sub- head (Code)		Actual expenditure 2014–15	Approved estimate 2015–16 \$'000	Revised estimate 2015–16 \$'000	Estimate 2016–17 \$'000
	Operating Account				
	Recurrent				
000	Operational expenses	101,073	101,508	106,739	110,502
	Total, Recurrent	101,073	101,508	106,739	110,502
	Total, Operating Account	101,073	101,508	106,739	110,502
	Total Expenditure	101,073	101,508	106,739	110,502

Head 21 — CHIEF EXECUTIVE'S OFFICE

Details of Expenditure by Subhead

The estimate of the amount required in 2016–17 for the salaries and expenses of the Chief Executive's Office is \$110,502,000. This represents an increase of \$3,763,000 over the revised estimate for 2015–16 and \$9,429,000 over the actual expenditure in 2014–15.

Operating Account

Recurrent

- 2 Provision of \$110,502,000 under *Subhead 000 Operational expenses* is for the salaries, allowances and other operating expenses of the Chief Executive's Office. This includes provision of \$897,000 for a non-accountable entertainment allowance for the Chief Executive.
- 3 The establishment as at 31 March 2016 will be 104 permanent posts. It is expected that there will be a net decrease of one permanent post in 2016–17. Subject to certain conditions, the controlling officer may under delegated power create or delete non-directorate posts during 2016–17, but the notional annual mid-point salary value of all such posts must not exceed \$42,897,000.
 - 4 An analysis of the financial provision under Subhead 000 Operational expenses is as follows:

2014–15 (Actual) (\$'000)	2015–16 (Original) (\$'000)	2015–16 (Revised) (\$'000)	2016–17 (Estimate) (\$'000)
54,656 2,194 3	54,377 2,351 8	56,274 2,122 3	57,726 2,252 8
202	231	235	224
1,640	1,747	2,190	2,424
12,032 17,698	10,899 19,209	11,672 20,054	12,901 21,227
12,648	12,686	14,189	13,740
101,073	101,508	106,739	110,502
_	(Actual) (\$'000) 54,656 2,194 3 202 1,640 12,032 17,698	(Actual) (Original) (\$'000) 54,656 54,377 2,194 2,351 3 8 202 231 1,640 1,747 12,032 10,899 17,698 19,209 12,648 12,686	(Actual) (\$\sigma(\text{sol}) \text{ (Nevised)} (\$\sigma(\text{sol}) \text{ (\$\sigma(\text{sol}) (\$\sigm